

PRODUCT DESCRIPTION

The 59J Series jamb style switches are designed to provide reliable, unobtrusive activation of any automatic door.

The 59J Series features 1 $1/2" \times 4 1/4"$ face plates in either stainless steel or blue powder coated aluminum with etched and paint filled legends. A formed stainless steel back plate eliminates possible wall damage from standard use.

Mount the 59J Series directly onto the jamb of an automatic door (fits a 1 3/4" frame) or in MS SEDCO's optional surface mount box.

Each unit is built utilizing heavy gauge stainless steel, aircraft quality rivets and screws, durable finishes and the most reliable microswitch in the industry.

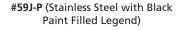
American National Standards Institute (ANSI) - Building Hardware ManufacturersAssociation (BHMA) - ANSI/ BHMA A156.10 & A156.19.

TECHNICAL DATA

- 1 1/2" x 4 1/4" All Active FacePlate
- 1 11/16" x 4 1/2" Formed Stainless Steel Back Plate
- UL Listed "Cherry Switch", SPDT, Mom., 15 Amp @ 125V AC
- Rubber "Bellows" Increases Weather Protection (included)
- Fits 1 3/4" Frame or MS SEDCO Surface Mount Box
- Special Finishes: US3, US4, US10, US10B, US32
- Radio Control Versions Available

PUSH TO OPEN

#59J-H (Blue Powder Coat with White Paint Filled Legend)



© PUSH TO

OPEN

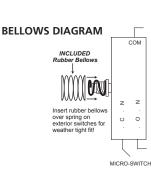


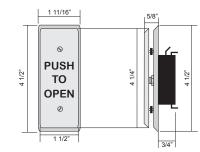
#59J-HSS (Stainless Steel with Blue Paint Filled Legend)

#59J-W (Blue Powder Coat with White Paint Filled Legend)

NOT SHOWN #59J-Plain (Stainless Steel with No Legend)

#59J-WSS (Stainless Steel with Blue Paint Filled Legend)





International Door Closers, Inc.

COPYRIGHT 2018 INTERNATIONAL DOOR CLOSERS, INC

West: 800-544-4422 • East: 800-225-6737 www.intldoorclosers.com

SEDCO 59J SERIES Jamb Style PUSH PLATE SWITCHES