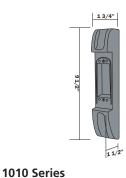


TWO PIECE MOUNTING BOXES

Two piece mounting boxes are designed to make battery replacement quick and easy for wireless applications.



1015 Series

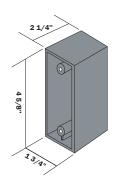
Mounting Boxes and Escutcheons

Compatible with 59, 59V, 1078, 216, 830 & 614 Series switches.

PRODUCT DESCRIPTION

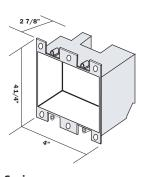
All mounting boxes are exterior grade polycarbonate surface mounting boxes designed so the switch will recess mount for superior weather protection and to eliminate potential snagging.

ONE PIECE MOUNTING BOXES



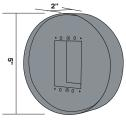
1035 Series

2" deep jamb box. Compatible with 59J Series switches and many other switches designed for jamb mount.



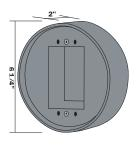
255R Series2-gang recessed mount box.

Compatible with 59J Series switches.



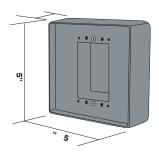
1025 Series

1025 SeriesRound boxes compatible with all 59R4 Series switches.



1030 Series

Round boxes compatible with all 59R6 Series switches.



1020 Series

Compatible with 59, 216 and 614 Series switches.

DECORATIVE ESCUTCHEONS





ESC-59R4: Plate for 59R4 Series **ESC-59R6:** Plate for 59R6 Series

Dress up the appearance of your MS Sedco round switch with a stainless escutcheon plate. Plates are available for the R4 and R6 switches, and can be mounted directly to the wall or to a single or 2-gang electrical box.

International Door Closers, Inc.

COPYRIGHT 2018 INTERNATIONAL DOOR CLOSERS, INC

West: 800-544-4422 • East: 800-225-6737

www.intldoorclosers.com