



INNOVATION QUALITY SERVICE



The PBJM Series is designed to fit neatly into a IDC jamb style push plate box and is a practical solution to guide rail applications.

- Narrow design makes an easy application on guide rails and swing doors
- Beveled edges provide a tamper and vandal resistant solution
- Universal touch area at any "push" location
- Stainless steel finish is scratch/scuff resistant and will not deteriorate or rust
- Text and logo are baked onto the surface for maximum durability
- Available in multiple colors and styles to meet specifications and
- Customer requests

International Door Closers, Inc.

West: 800-544-4422 • East: 800-225-6737 www.intldoorclosers.com

COPYRIGHT 2018 INTERNATIONAL DOOR CLOSERS, INC

TECHNICAL SPECS

- A. 16 gauge, 304 2B Stainless Steel Faceplate
- B. 1/8" thick, Aluminum Back Plate
- C. Stainless Steel 6-32 x 1: Allen head mounting screws
- D. Cherry Switch: Single-pole, 15A, COM / NO / NC contact

PBJ SERIES FAMILY OF PRODUCTS



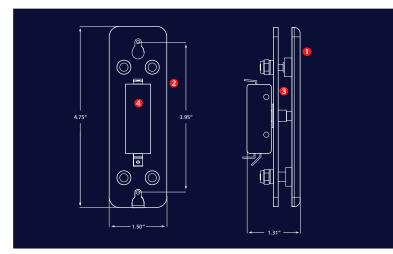




10PBJ - Text only

10PBJ1 - Text and Logo 10PBJL - Logo only

COMPONENTS



- Front Plate
- 8 Back Plate
- 8 Weatherboot
- Output Cherry Switch

FLUSH MOUNT BOX



WITH 3-VOLT TRANSMITTER

RELATED PRODUCTS



10BOXJAMBFM Jamb Flush Mount Box



LPR Push plate 36" Faceplate For Maximum Accessibility





10RD433 Digital Receiver with Sequencing unction

International Door Closers, Inc. COPYRIGHT 2018 INTERNATIONAL DOOR CLOSERS, INC





WITH 3-VOLT TRANSMITTER



3-Volt Transmitters are Used with the Mounting Boxes

West: 800-544-4422 • East: 800-225-6737 www.intldoorclosers.com



E A S I N S Т ALL Т 11/2" X 43/4" JAMB STYL

PBJMS SERIES

PRODUCT DESCRIPTION

- Microswitch design allows for easy installation
- Beveled edges provide a tamper and vandal-proof solution
- Universal touch area at any "push" location
- Stainless steel finish is scratch/scuff resistant and will not deteriorate or rust
- Text and logo are baked onto the surface for maximum durability
- Available in two styles; with plain logo or logo and text

TECHNICAL SPECS

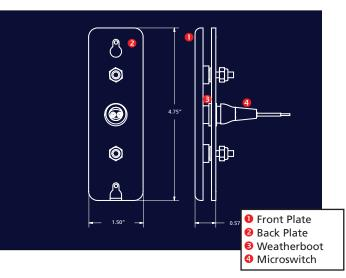
- A. 16 gauge, 304 2B Stainless Steel Faceplate
- B. 1/8" thick, Aluminum Back Plate
- C. Stainless Steel 6-32 x 1: Allen head mounting screws
- D. C&K Switch: Single-pole, 1A

PBJ SERIES FAMILY OF PRODUCTS



10PBJML - Logo only

COMPONENTS




International Door Closers, Inc.

COPYRIGHT 2018 INTERNATIONAL DOOR CLOSERS, INC



The PBJM Series is designed to fit neatly into a jamb style push plate box or to be mounted directly to a door jamb.













West: 800-544-4422 • East: 800-225-6737 www.intldoorclosers.com



F Α S 1 N S Т ALL Т 1¾″ X 4½″ JAMB STYL

PBJMS SERIES

PRODUCT DESCRIPTION

- · Microswitch design allows for easy installation
- Beveled edges provide a tamper and vandal-proof solution
- Universal touch area at any "push" location
- Stainless steel finish is scratch/scuff resistant and will not deteriorate or rust
- Text and logo are baked onto the surface for maximum durability
- Available in two styles; with plain logo or logo and text

TECHNICAL SPECS

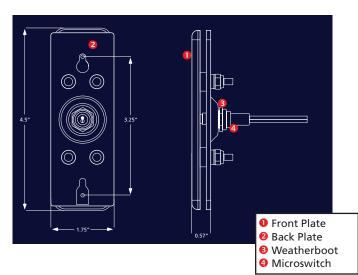
- A. 16 gauge, 304 2B Stainless Steel Faceplate
- B. 1/8" thick, Aluminum Back Plate
- C. Stainless Steel 6-32 x 1: Allen head mounting screws
- D. C&K Switch: Single-pole, 1A

PBJ SERIES FAMILY OF PRODUCTS



10PBJMS1 - Text and Logo

COMPONENTS

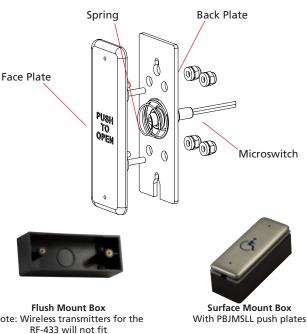


International Door Closers, Inc.

COPYRIGHT 2018 INTERNATIONAL DOOR CLOSERS, INC



The PBJMS Series is a practical solution to guide rail applications. The narrow body allows for a clean sleek look without the installation of a larger plate or bollard.



Note: Wireless transmitters for the RF-433 will not fit

RELATED PRODUCTS





LPR Push plate 36" Faceplate For Maximum Accessibility

West: 800-544-4422 • East: 800-225-6737 www.intldoorclosers.com