

#### PREMIUM PUSH PLATES FOR KNOWING ACT APPLICATIONS

#### **PBR SERIES**





10PBR1 Push To Open Text and Logo

Handicap Logo Only

10PBRLL



Plain Face No Graphic

# PREMIUM PUSH PLATES 6" PUSH PLATES

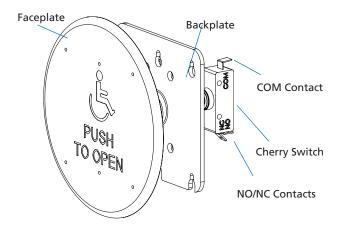
**PBR SERIES** 



10PBR1 shown with optional surface mount box (All mounting options are sold separately)

The PBR series is a standard 6 inch round push plate with a premium design for wall applications, as well as functional, aesthetically appealing and weather resistant.

## **COMPONENTS VIEW**



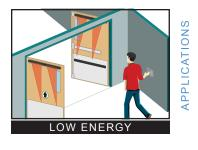
## **FEATURES**

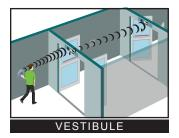
- Larger surface area for high visibility
- Beveled edges are less susceptible to damage by deflecting harsh impacts from any side
- Stainless steel finish is scratch/scuff resistant and will not deteriorate or rust from exposure to liquids and other cleaning agents
- Graphics are etched onto the faceplate for maximum durability
- Available in various styles to fit almost any application, hard wired or wireless

## International Door Closers, Inc.

West: 800-544-4422 • East: 800-225-6737 www.intldoorclosers.com

COPYRIGHT 2018 INTERNATIONAL DOOR CLOSERS, INC







## BENEFITS

10BOX6RNDSM

Surface Mount


- Grade 304 stainless steel maximizes corrosion resistance and prevents rusting
- Stainless steel materials are 100% recyclable and environmentally friendly
- Options include hard wired and wireless mounting
- Compatible wireless frequencies include 433, 390 or 300 MHz

### MOUNTING ACCESSORIES





Flush Mount



**Stainless Steel** 

Surface Mount



10WRRND6

6 inch

Weather Ring



**10PBBRACKE** 

Surface

Mount Kit





**10PBBRACKETCA Clear Anodized** Surface Mount

#### **DIMENSION DETAILS**

 $\bigcirc$  $\bigcirc$ (0) 4.25 in 07.95 mm  $\bigcirc$ (0)٥ 6.00 in 152.4 mm 1.25 in 1 31.75 mm ВАСК SIDE

#### **TECHNICAL SPECIFICATIONS**

| Materials                       | Faceplate: 16 gauge, 304 2B Stainless Steel<br>Backplate: 1/8 inch thick, Aluminum   |
|---------------------------------|--|
|                                 | Mounting Screws: Stainless Steel, 6-32 × 1 in & 8-32 × 1 in<br>Allen Head Size: 5/64 |
| Cherry Switch                   | Single-pole, 15 A, COM/NO/NC   |
| Compatible Wireless Frequencies | 433, 390 or 300 MHz  |

Specifications are subject to change without prior notice.

DISCLAIMER This document as well as all other enclosed documents (quotation / specification / other) are provided «as is» without warranties of any kind, either expressed or implied, including but not limited to the implied warranties of merchantability, fitness for a particular purpose, or non-infringement. / Information is supplied upon the condition that the persons receiving it will make their own determination as to its suitability for their purposes prior to use. In no event will IDC be responsible for damages of any nature whatsoever resulting from the use of or reliance upon information from this document or the products to which the information refers. / IDC has the right without liability to change descriptions and specifications at any time. / Prices, shipping and availability are subject to change without prior notice.



## **International Door Closers, Inc.**

#### West: 800-544-4422 • East: 800-225-6737 www.intldoorclosers.com

COPYRIGHT 2018 INTERNATIONAL DOOR CLOSERS, INC